

# **Investor Presentation**

Q2-FY24 | SEPTEMBER 2023

October 18, 2023

### IndusInd Bank at a Glance



5<sup>th</sup> Largest Private Bank with Disproportionately Large Distribution Network

₹3,15,454 crs ₹ 3,59,548 crs Loans **Deposits** Diversified Across Products and Geographies 37 mn **Customers Across Segments**  6,657 **Group Network** Pan India

**Universal Banking Approach** with Diversified Loan & Deposit Mix

55:45 Loan Mix Retail VS Wholesale 39% CASA Stable Low-cost Deposits **Innovative Digital Approach** Overall Digital Transaction Mix at 93%

**Strong Domain Expertise** Long Vintage across Cycles

**Vehicle Finance** 26% of the Loan Book **Micro Finance** 11% of the Loan Book

**Gems & Jewellery** 3% of the Loan Book



**Robust Balance Sheet** with Strong Capital Adequacy & Contingency Buffers

18.21% CRAR

Tier 1: 16.75% | Tier 2: 1.46%

117% Average LCR

Well above regulatory requirement

71% PCR GNPA 1.93% | NNPA 0.57%



**Strong Profitability** amongst highest in the Industry

4.29% Net Interest Margin

46.88% Cost to Income

**5.2% Operating Profit Margin to Loans** 



# **Key Financial Highlights** for Q2 FY24

	Loans	Deposits	CASA	Term Deposits	Total Assets
Balance Sheet	₹3,15,454 crs	₹3,59,548 crs	₹1,41,437 crs	₹2,18,111 crs	₹4,77,922 crs
- <b>G</b> /1001	▲ 21% YoY ▲ 5% QoQ	▲ 14% YoY ▲ 4% QoQ	▲ 6% YoY ▲ 2% QoQ	▲ 20% YoY ▲ 5% QoQ	▲ 12% YoY ▲ 2% QoQ
	Net Interest Income	Total Other Income	Revenue	Operating Profit	Net Profit
Profit & Loss	₹5,077 crs	₹5,077 crs ₹2,282 crs		₹3,909 crs	₹2,202 crs
	▲ 18% YoY ▲ 4% QoQ	▲ 13% YoY ▲ 3% QoQ	▲ 17% YoY ▲ 4% QoQ	▲ 10% YoY ▲ 2% QoQ	▲ 22% YoY ▲ 4% QoQ
	Net Interest Margin	Return on Assets	Return on Equity	Cost to Income	Net NPA
Key Ratios	4.29%	1.90%	15.33%	46.88%	0.57%
	▲ 5 bps YoY ▲ - QoQ	▲ 10 bps YoY ▲ - QoQ	▲ 88 bps YoY ▲ 9 bps QoQ	▲ 302 bpsYoY▲102 bps QoQ	▼ 4 bps YoY ▼ 1 bps QoQ



# Q2FY24 Outcome Against PC-6 Ambitions



# **Consolidated Balance Sheet**

₹In crs	Q2 FY24	Q2 FY23	Y-o-Y (%)		Q1 FY24	Q-o-G	Q (%)
Capital & Liabilities							
Capital	777	775	-	-	776	-	-
Reserves and Surplus	57,617	50,109	15%		56,368	2%	<b>A</b>
Deposits	3,59,548	3,15,532	14%		3,47,047	4%	<b>A</b>
Borrowings	40,530	40,673	-	-	45,622	(11)%	•
Other Liabilities and Provisions	19,450	19,486	-	-	17,180	13%	<b>A</b>
Total	4,77,922	4,26,575	12%		4,66,993	2%	<b>A</b>
Assets							
Cash and Balances with RBI	30,095	47,922	(37)%	•	28,235	7%	<b>A</b>
Balances with Banks	10,281	11,303	(9)%	•	18,168	(43)%	▼
Investments	94,427	75,994	24%	<b>A</b>	94,216	-	<b>A</b>
Advances	3,15,454	2,60,129	21%	<b>A</b>	3,01,317	5%	<b>A</b>
Fixed Assets	2,173	1,960	11%	<b>A</b>	2,109	3%	
Other Assets	25,492	29,267	(13)%	•	22,948	11%	<b>A</b>
Total	4,77,922	4,26,575	12%	<b>A</b>	4,66,993	2%	



**IndusInd Bank** 

## Consolidated Profit and Loss Account – **Q2 FY24 and H1 FY24**

<b>₹In Crore</b>	Q2FY24	Q2FY23	Y-o-Y (	%)	Q1FY24	Q-o-Q (	%)	H1 FY24	H1 FY23
Net Interest Income	5,077	4,302	18%	<b>A</b>	4,867	4%	<b>A</b>	9,944	8,427
Other Income	2,282	2,011	13%	<b>A</b>	2,210	3%	<b>A</b>	4,492	3,943
Total Income	7,359	6,313	17%	<b>A</b>	7,077	4%	<b>A</b>	14,436	12,370
Operating Expenses	3,450	2,769	25%	<b>A</b>	3,246	6%	<b>A</b>	6,696	5,395
Operating Profit	3,909	3,544	10%	<b>A</b>	3,831	2%	<b>A</b>	7,740	6,975
Provisions & Contingencies	974	1,141	(15)%	•	991	(2)%	•	1,965	2,392
Profit before Tax	2,935	2,403	22%	<b>A</b>	2,840	3%	<b>A</b>	5,775	4,583
Provision for Tax	733	598	23%	•	716	2%	<b>A</b>	1,449	1,147
Profit after Tax	2,202	1,805	22%	<b>A</b>	2,124	4%	<b>A</b>	4,326	3,436







Diversified
Loan Book with Domain
Expertise in Livelihood
Loans



Robust Liability Franchise



**Strong**Product Groups



Profitability amongst the Highest in Industry



Stable
Asset Quality
with Conservative
Provisioning



**Healthy**Capital Adequacy



Disproportionately
Large Distribution
Network



Executing Digital 2.0 Strategy



ESG

- Core to the Business
Philosophy







Diversified
Loan Book with Domain
Expertise in Livelihood
Loans



Robust Liability Franchise



**Strong**Product Groups



Profitability
amongst the Highest
in Industry



Stable
Asset Quality
with Conservative
Provisioning



**Healthy**Capital Adequacy



Disproportionately
Large Distribution
Network



Executing Digital 2.0 Strategy



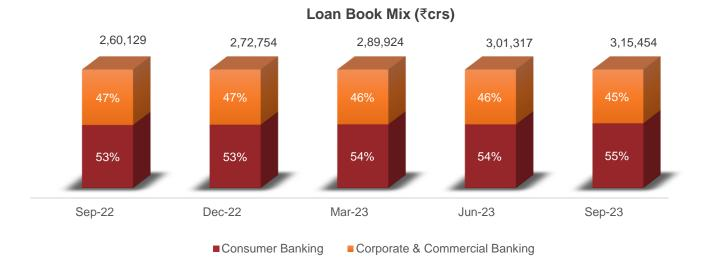
ESG

- Core to the Business
Philosophy

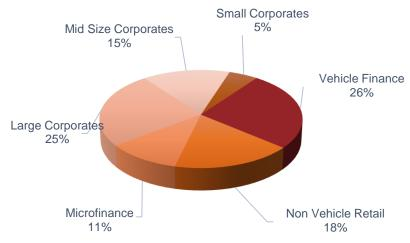




## Well Diversified Loan Book across Consumer and Corporate Products



		(₹crs)
Corporate Banking	Sep-23	%
Large Corporates	79,233	25%
Mid Corporates	47,971	15%
Small Corporates	15,950	5%
Total Advances	1,43,154	45%



Consumer Banking	Sep-23	%
Vehicle Finance	82,051	26%
Commercial Vehicle	30,879	10%
Utility Vehicle	10,729	3%
Small CV	3,773	1%
Two-Wheeler	4,804	2%
Car	11,784	4%
Tractor	9,580	3%
Equipment Financing	10,502	3%
Non-Vehicle Finance	55,886	18%
Business Banking	15,364	5%
Loan Against Property	10,181	3%
Credit Card	9,462	3%
Personal Loans	6,795	2%
Merchant advances	4,904	2%
BL, AHL, Others	9,180	3%
Microfinance	34,363	11%
Total Advances	1,72,300	55%





### Vehicle Finance: Granular Portfolio Across Vehicle Categories

#### **Overview of Vehicle Finance Division**

35+ Years of Vintage Across Credit Cycles Market Leader in Most Products Amongst Top 3

Focus on Business Owner Segment

Nimbleness of an NBFC With Dedicated Network Nationwide Presence
Diversified Across States

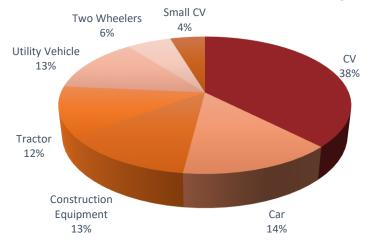
Strong Collateral Coverage Throughout the Loan Cycle

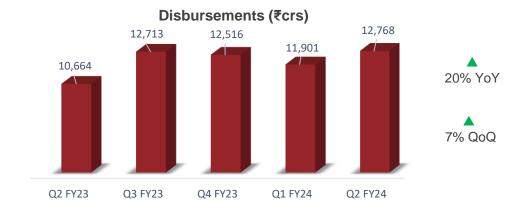
#### Vehicle Finance Loan Book (₹crs)





#### Diversified Vehicle Loan Book across Vehicle Categories (%)









## Microfinance: Bridging the Financial Inclusion Gap



2<sup>nd</sup> Largest Micro Finance Lender



10mn **Women Customers** 



1.43 Lacs Villages covered across 21 States



Tech/Data driven **Risk Management** District/Branch level Monitoring

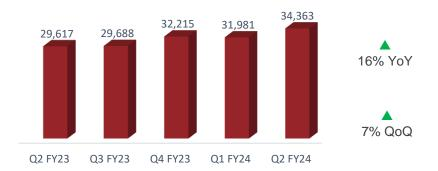


117K+ Bharat **Money Stores** Banking at doorstep in remote areas

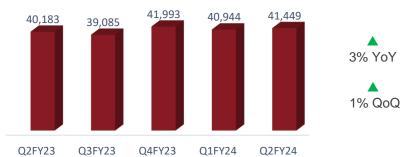


700K+ Merchants (loan clients) Addressing the MSME banking needs

#### Micro Finance Loan Book (₹crs)



### **Average Loan Outstanding per Borrower (₹)**



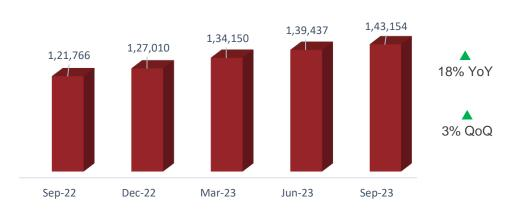






## **Corporate Portfolio** – Focus on Granular, Higher Rated Customers

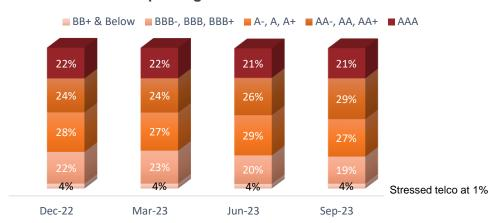
#### Corporate Loan Book (₹crs)



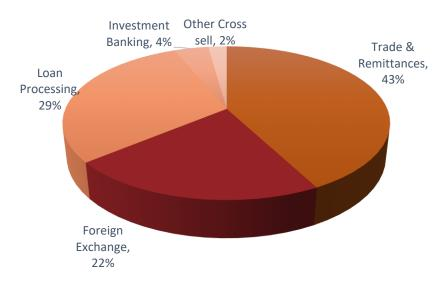
#### Sector-wise Loan Mix (% of Total Loans)

Sector	Q2 FY24
NBFCs (other than HFCs )	5.07%
Real Estate - Commercial and Residential	3.72%
Gems and Jewellery	3.38%
Power Generation – Non Renewable	3.35%
Steel	2.09%
Food Beverages and Food processing	1.61%
Power Generation – Renewable	1.38%
Petroleum & Products	1.19%
Services	1.17%
Construction	1.13%
Road Projects (Operational)	1.03%
Others	20.26%
Corporate Banking	45.38%
Consumer Banking	54.62%
Total	100.00%

#### Improving Risk Profile \*



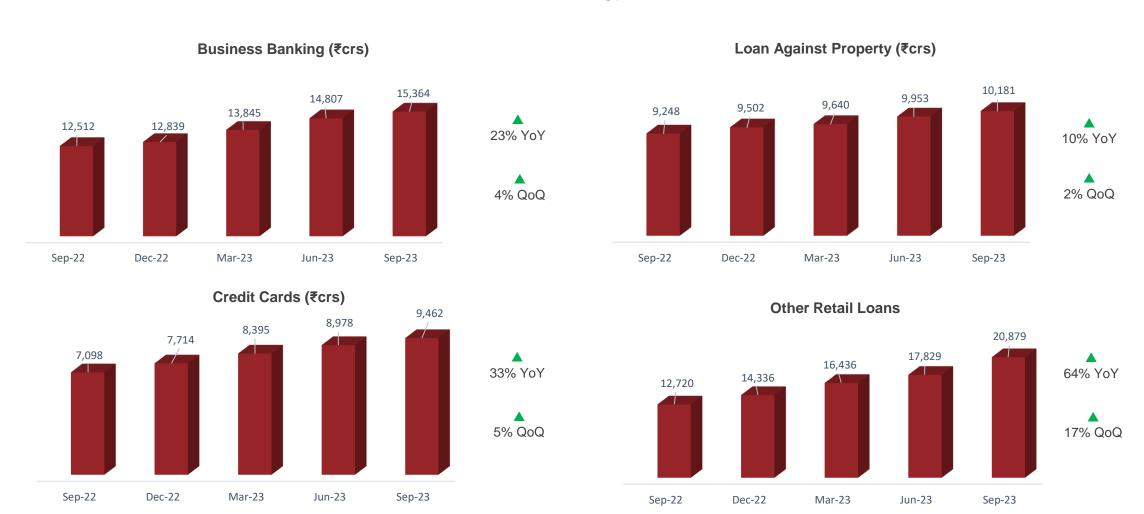
#### **Diversified Fee Mix Q2FY24**







## Non-Vehicle Retail Loans – Risk Calibrated Growth Strategy









Diversified
Loan Book with Domain
Expertise in Livelihood
Loans



Robust Liability Franchise



**Strong**Product Groups



Profitability amongst the Highest in Industry



Stable
Asset Quality
with Conservative
Provisioning



**Healthy**Capital Adequacy



Disproportionately
Large Distribution
Network



Executing Digital 2.0 Strategy



ESG

- Core to the Business
Philosophy





### Deposit Growth Driven by Granular Retail Deposits; Building Stable Low-Cost Deposit Book

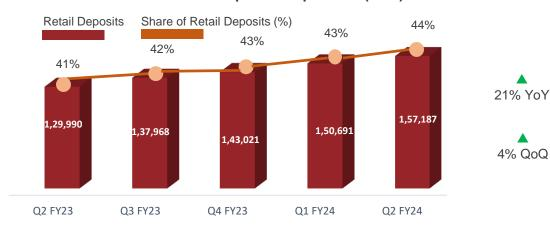




#### Cost of Deposits (%)



#### Retail Deposits as per LCR (₹crs)\*



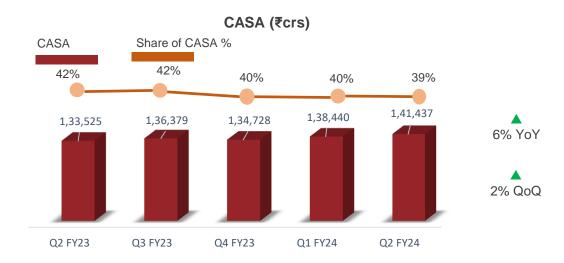
#### **Key Focus Areas**

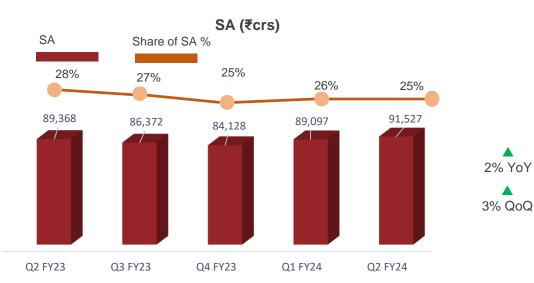
- Expanding branch network
- Focus on target market segments
  - Growth driven by retail customer acquisitions
  - Scaling up new businesses Affluent and NRI
  - Leverage BFIL for rural customers
  - Building Merchant Acquiring Business
  - Digital Partnerships & Alliances
  - Exploring Community Banking Approach for select segments
- Innovative service propositions
- Executing Digital 2.0 with planned Individual and SME launches

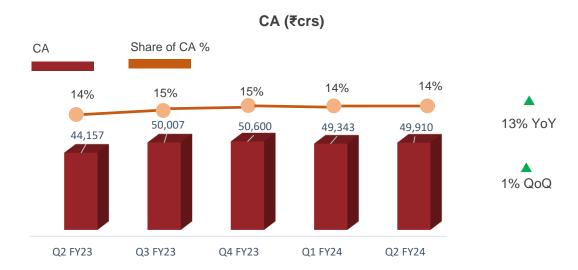




## Healthy Share of CASA; Strong Liquidity Profile













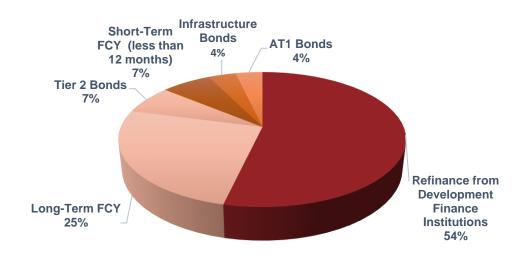


## Borrowings Constituted by **Long Term Sources**

#### Borrowings (₹crs)



#### **Borrowings Mix (%)**







Diversified
Loan Book with Domain
Expertise in Livelihood
Loans



**Robust**Liability Franchise



**Strong**Product Groups



Profitability
amongst the Highest
in Industry



**Stable**Asset Quality
with Conservative
Provisioning



**Healthy**Capital Adequacy



Disproportionately
Large Distribution
Network



Executing Digital 2.0 Strategy



ESG

- Core to the Business
Philosophy



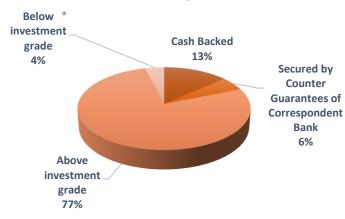


### **Strong Product Groups with Efficient Capital Deployment**

#### **Low RWA Consumption (₹crs)**

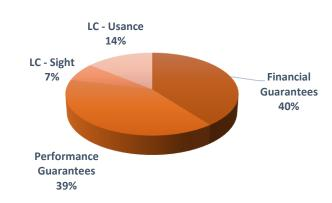


#### **LC-BG Rating Profile**

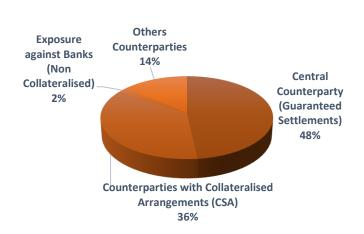


<sup>\*</sup>Stressed telecom contributes 1%

#### LC-BG Mix



#### **FX-Derivatives Exposure Type**



- One of the largest treasuries in Indian banks with best-inclass risk management systems
- Robust framework for measurement of risks through Client Suitability Tests, VaR, PV01, Stop-loss limits, MTM of marketable portfolios, Exposure limits, etc.
- Exposures predominantly to public sector, cash backed transactions and strong sponsors





Diversified
Loan Book with Domain
Expertise in Livelihood
Loans



Robust Liability Franchise



**Strong**Product Groups



Profitability
amongst the Highest
in Industry



Stable
Asset Quality
with Conservative
Provisioning



**Healthy**Capital Adequacy



Disproportionately
Large Distribution
Network



Executing Digital 2.0 Strategy



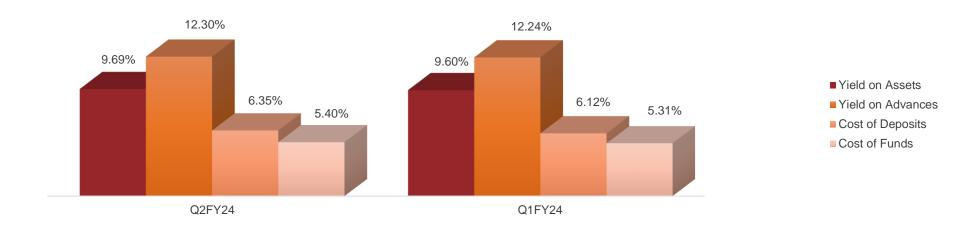
ESG

- Core to the Business
Philosophy





### Yield / Cost Movement



### Segment-wise Yield:

	Q2FY24	4	Q1FY24			
	Outstanding (₹crs)	Yield (%)	Outstanding (₹crs)	Yield (%)		
Corporate Banking	1,43,154	8.97%	139,437	8.99%		
Consumer Banking	1,72,300	14.84%	161,880	14.76%		
Total	3,15,454	12.30%	301,317	12.24%		

<sup>•</sup>Yield on Assets/Cost of funds are based on Total Assets/Liabilities

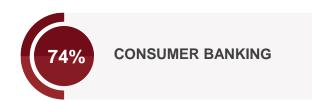






### Diversified and Granular Fee and Other Income Streams

₹In crs	Q2FY24	Q2FY23	Y-o-Y(%)		Q1FY24	Q-o-Q(%	)
Trade and Remittances	234	189	24%	<b>A</b>	233	1%	
Foreign Exchange Income	227	268	(15)%	•	262	(13)%	•
Cards and Distribution Fees	681	559	22%		637	7%	
General Banking Fees	367	307	19%		382	(4)%	•
Loan Processing Fees	593	532	11%		588	1%	
Investment Banking	18	17	3%		17	3%	
<b>Total Core Fee Income</b>	2,120	1,872	13%		2,119	-	
Securities/MM/FX Trading/Others	162	139	17%	<b>A</b>	91	77%	
Total Other Income	2,282	2,011	13%	<b>A</b>	2,210	3%	

### **Fee Income Mix**

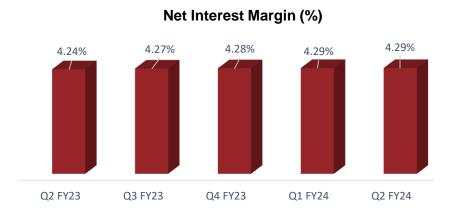


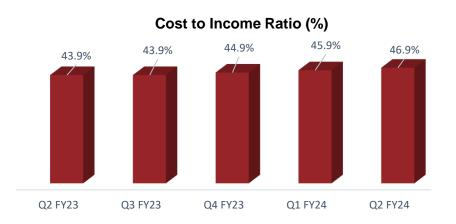





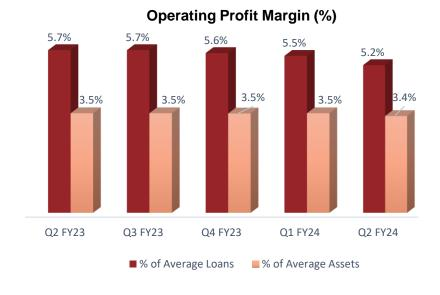


## **Operating Profit Margins** Amongst the Highest in Industry











## **Key Financial Indicators**

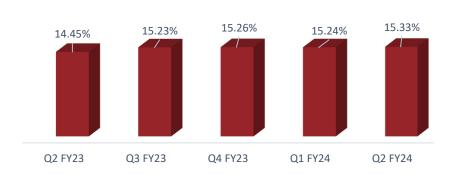
### Return on Assets (%)



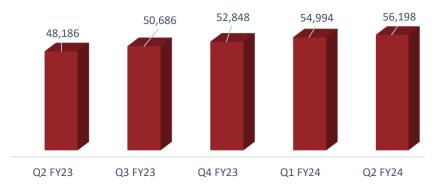
### Earning Per Share – Annualized (₹)



### Return on Equity (%)



#### Net Worth (₹ crs)









Diversified
Loan Book with Domain
Expertise in Livelihood
Loans



Robust Liability Franchise



**Strong**Product Groups



Profitability
amongst the Highest
in Industry



Stable
Asset Quality
with Conservative
Provisioning



**Healthy**Capital Adequacy



Disproportionately
Large Distribution
Network



Executing Digital 2.0 Strategy



ESG

- Core to the Business
Philosophy





# Movement in **Non-Performing Assets**

Tin are		Q2FY24			Q1FY24	
₹In crs	Corporate	Consumer	Total	Corporate	Consumer	Total
Opening Balance	1,989	3,952	5,941	2,069	3,757	5,826
Fresh Additions	214	1,251	1,465	43	1,333	1,376
-from Standard	206	1,176	1,382	43	1,201	1,244
-from Restructured	8	75	83	-	132	132
Deductions	137	1,105	1,242	124	1,137	1,261
-Write-offs	52	483	535	19	701	720
-Upgrades	33	192	225	12	87	99
-Recoveries *	52	430	482	93	349	442
Gross NPA	2,066	4,098	6,164	1,989	3,952	5,941
Net NPA			1,814			1,747
% of Gross NPA			1.93%			1.94%
% of Net NPA			0.57%			0.58%
Provision Coverage Ratio (PCR)			71%			71%
Restructured Advances			0.54%			0.66%





# NPA Composition – **Consumer Banking**

(₹crs)

Q2 FY24	CV	Utility	CE	Small CV	TW	Cars	Tractor	BBG/LAP	HL/PL/Oth ers	Cards	MFI	Total
Gross NPA	365	24	66	75	371	73	97	851	320	247	1,609	4.098
Gross NPA %	1.18%	0.22%	0.63%	1.96%	7.50%	0.62%	1.01%	3.25%	1.52%	2.59%	4.52%	2.34%

Q1 FY24	CV	Utility	CE	Small CV	TW	Cars	Tractor	BBG/LAP	HL/PL/Oth ers	Cards	MFI	Total
Gross NPA	378	30	93	65	376	60	169	847	265	216	1,453	3,952
Gross NPA %	1.28%	0.30%	0.91%	1.81%	7.62%	0.54%	1.76%	3.34%	1.47%	2.38%	4.39%	2.41%





### Loan Related Provisions held as on September 30, 2023

- Specific provision of ₹ 4,280 crs for non-performing accounts(towards PCR)
- Floating provisions of ₹ 70 crs (towards PCR)
- Standard contingent provisions of ₹ 1,520 crs surplus outside PCR
- Standard asset provisions of ₹ 1,397 crs other than contingent provisions
- Provision Coverage Ratio at 71% and total loan related provisions at 118% of GNPA
- Loan related provisions of ₹ 7,267 crs are 2.3% of the loans





Diversified
Loan Book with Domain
Expertise in Livelihood
Loans



Robust Liability Franchise



**Strong**Product Groups



Profitability amongst the Highest in Industry



Stable
Asset Quality
with Conservative
Provisioning



**Healthy**Capital Adequacy



Disproportionately
Large Distribution
Network



Executing Digital 2.0 Strategy



**ESG**- Core to the Business Philosophy

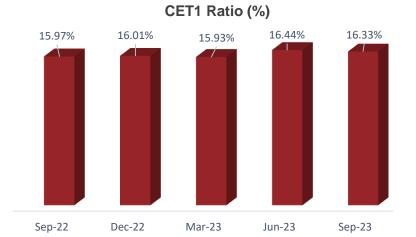


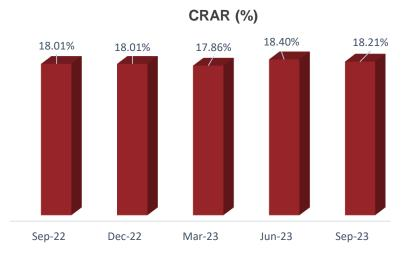


# **Healthy Capital Adequacy**

### **Capital Adequacy**

₹In crs	30 Sep 23	30 June 23
Credit Risk, CVA and UFCE	2,99,257	2,82,316
Market Risk	8,708	9,643
Operational Risk	42,411	42,411
Total Risk Weighted Assets	3,50,376	3,34,370
Core Equity Tier 1 Capital Funds	57,208	54,980
Additional Tier 1 Capital Funds	1,490	1,490
Tier 2 Capital Funds	5,114	5,062
Total Capital Funds	63,812	61,532
CRAR	18.21%	18.40%
CET1	16.33%	16.44%
Tier 1	16.75%	16.89%
Tier 2	1.46%	1.51%





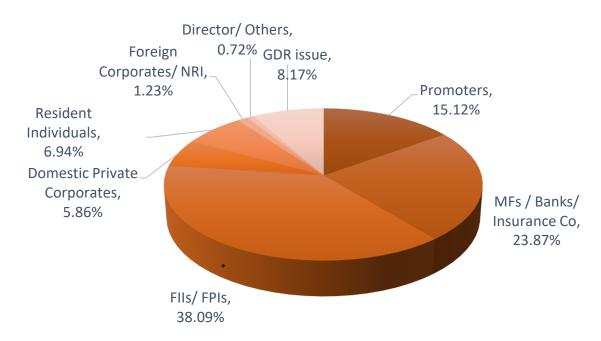




### **Shareholding Pattern and Credit Ratings**

#### **Diversified Shareholding**

Shareholding as per SEBI LODR



Total foreign shareholding as on 30-Sep-2023: 62.61%

### **Credit Ratings**

#### **Domestic Rating:**

- CRISIL AA + for Infrastructure Bonds program/Tier 2 Bonds
- CRISIL AA for Additional Tier 1 Bonds program
- CRISIL A1+ for certificate of deposit program / short term FD programme
- IND AA+ for Senior bonds program/Tier 2 Bonds by India Ratings and Research
- IND AA for Additional Tier 1 Bonds program by India Ratings and Research
- CARE A1+ for certificate of deposit (CD) programme of IndusInd
   Bank Limited (IBL) by CARE Edge Ratings

#### **International Rating:**

 Ba1 for Senior Unsecured MTN programme by Moody's Investors Service







Diversified
Loan Book with Domain
Expertise in Livelihood
Loans



**Robust**Liability Franchise



**Strong**Product Groups



Profitability
amongst the Highest
in Industry



Stable
Asset Quality
with Conservative
Provisioning



**Healthy**Capital Adequacy



Disproportionately
Large Distribution
Network



**Executing Digital** 2.0 Strategy



**ESG**- Core to the Business Philosophy





### **Disproportionately Large Distribution** Network with Unparalleled Rural Presence

#### **Distribution Network with Deep Rural Presence**



~37 mn Customer Base



~1,43,000 Villages Covered



**6,657** Group Network

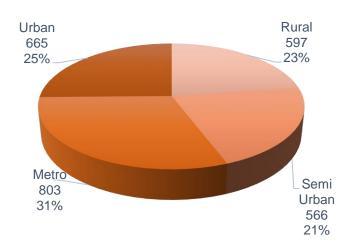


**2,903** ATMs

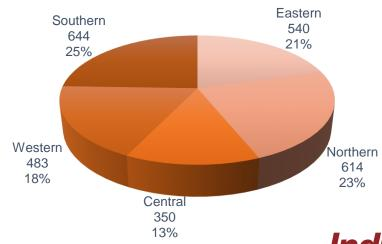
#### **Strengthening Distribution Infrastructure**

Particulars	Sep 30,	Dec 31,	Mar 31,	June 30,	Sep 30,
	2022	2022	2023	2023	2023
Branches/Banking Outlets	2,320	2,384	2,606	2,606	2,631
BFIL Branches	2,978	3,176	3,303	3,394	3,492
Vehicle Finance Marketing Outlets (IMFS)	805	792	582	561	534
ATMs	2,807	2,894	2,878	2,875	2,903

#### **Geographical Breakdown of Branches**



#### **Regional Breakdown of Branches**







Diversified
Loan Book with Domain
Expertise in Livelihood
Loans



Robust Liability Franchise



**Strong**Product Groups



Profitability
amongst the Highest
in Industry



Stable
Asset Quality
with Conservative
Provisioning



**Healthy**Capital Adequacy



Disproportionately
Large Distribution
Network



Executing Digital 2.0 Strategy



**ESG**- Core to the Business Philosophy





### Digital transaction intensity continues to grow and more and more of existing business moving digital

**Driving Superior** Customer **Experience** and **Engagement** 



IndusMerchant Solutions PlayStore App Rating 4.3



30% YoY growth in IndusMobile MAU\*



69% growth in mobile txn. Volumes (Aug'23 vs Aug'22)#



118% YoY growth in IndusMerchant Solutions MAU



IndusMobile PlayStore/ **AppStore Rating** 4.0/4.4



76% of service requests processed digitally



1.4X growth (Aug'23 vs Aug'22) in mobile txns. compared to industry#

37% YoY growth in Whatsapp Banking Registered Base

**Transforming** existing lines of businesses

122K+ clients on boarded using VKYC every month across SA, FD, Cards, PL

97% of savings accounts opened digitally

48% of savings accounts digitally unassisted

97% of mutual funds sourced digitally

100% of life insurance sourced digitally

88% of non life insurance sourced digitally

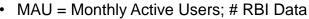
96% of credit cards sourced digitally; 10% unassisted

73% of personal loans sourced digitally; 12% unassisted

64% of current accounts opened digitally

93% of Small Business Banking (upto 2 cr exposure) sourced digitally

64% of Retail **Forex** digital via indusforex

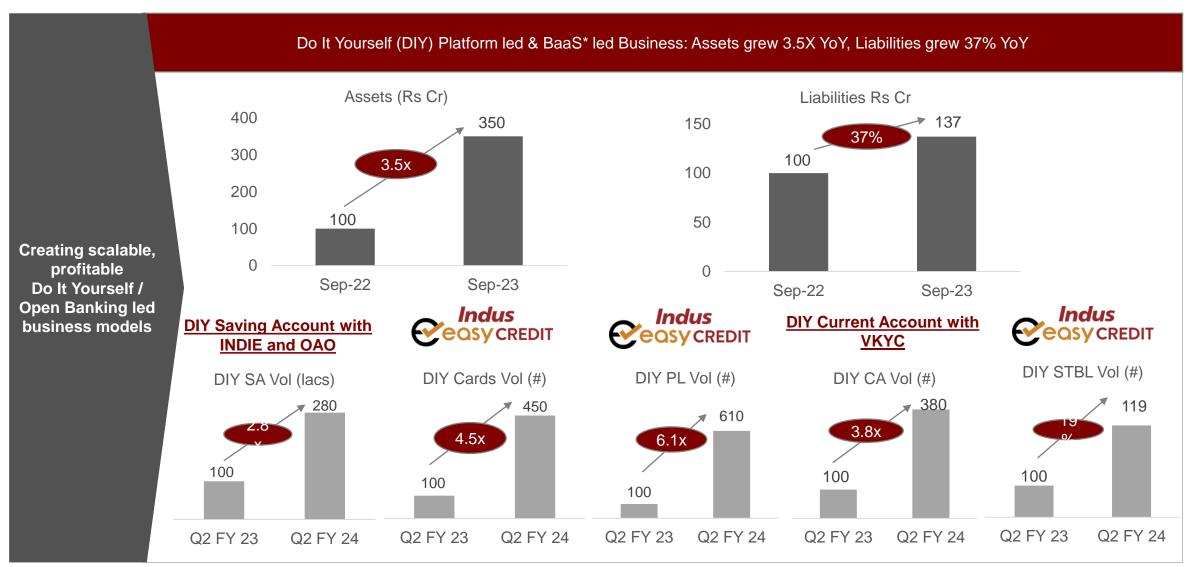


<sup>\*\*</sup> Digital Unassisted refers to customer initiated and Do It Yourself led % from retail customers (excluding clients of Bharat Financial and Vehicle Finance Division)



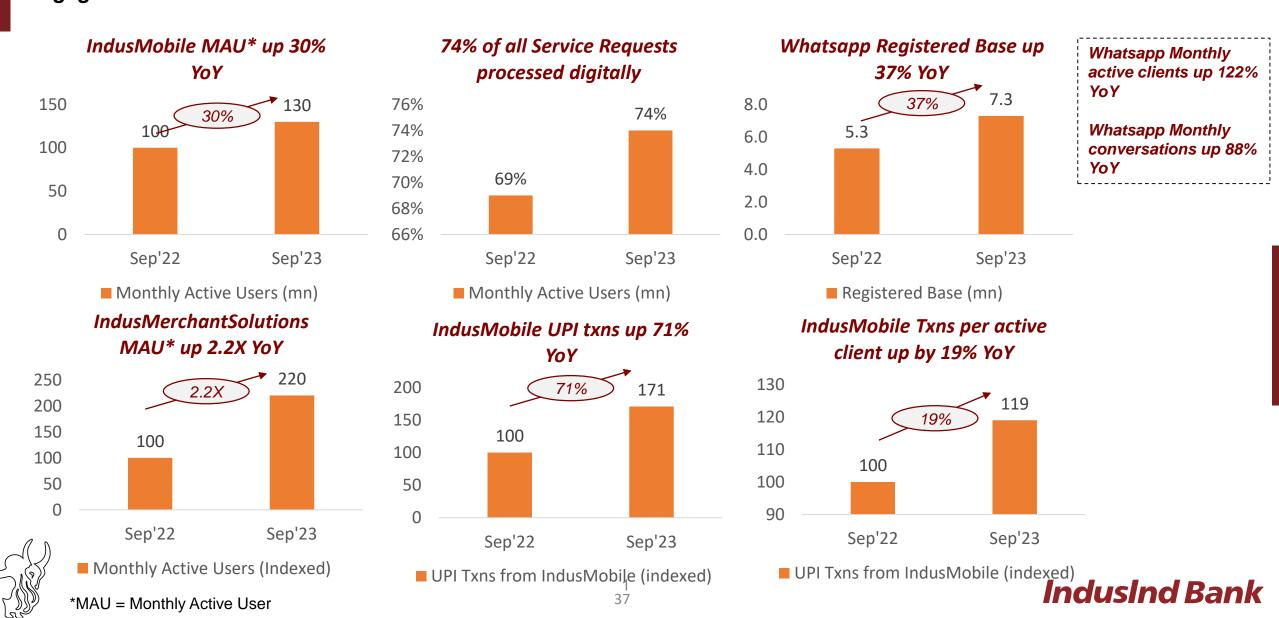


### DIY and BaaS\* led business continues to grow at a robust pace with DIY volumes growing strongly across platforms





# Digital Adoption across platforms continues to see healthy growth on the back of real time event driven, analytics led engagement



# Digital Stack for Individual and MSME Segments: Continued enhancements across digital stacks to create better customer engagement and enablement



- Co-bundling of Savings Account with Credit Card
- 100% completion of LOS migration from legacy software to new state-of-the-art LOS system



- Video KYC journey for Current Account in Indus Merchant Solutions app went live
- Integrated MarTech solutions in the app to accelerate growth and engagement



- Integrated with RBI Innovation Hub flagship offering Integrated Public Tech Platform for Frictionless Credit (IPTPF) for MSME customers of IndusInd Bank
- Addition of New facilities in Small Business Banking Digital Stack to allow sanction of LCBD, Vanilla Forward, ODFC and Buyers credit facilities digitally



Interoperability of Central Bank Digital Currency (CBDC) with UPI



### IndusInd Bank launched 'INDIE', an innovative customer oriented digital banking app with multiple industry-first offerings



Best of Both Worlds – Trust of a Bank and Experience of a new age fintech

**From Product Centric to Client Centric** 

**Personalized Experience** 

**Data and Analytics led intelligent engagement** 

All things finance - "easy", "engaging"

**Best of Breed or Better** 

~1.8 Mn Installs

~0.4 Mn Customers

40% Full KYC

<18 months
Break Even Period per client



### IndusInd Bank launched 'INDIE', an innovative customer oriented digital banking app with multiple industry-first offerings

#### Flexible Linked Deposits

Simply link your fixed deposit to your savings account to pay with FD when savings balance runs low

#### **Industry First Security Features**

Numberless cards

Dynamic PIN instead of Static PINs for ATM / POS

Single Use Virtual Disposable Cards

#### **INDIEYOUniverse**

Personalized rewards experience where you curate your own rewards program

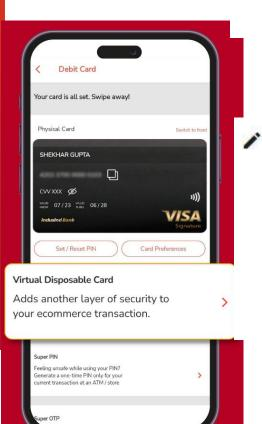
#### An ultra flexible Credit Line

Better than a personal loan, Drawdown multiple times, choose how you want to pay each drawdown

**Smart Alerts and Insights** 

+Broking, many more





AReminder A: Your

Electricity bill payment

of ₹ 1519 is due on 16-09-2023. To avoid
late payment, set up recurring payment on
this bill and get INDIE Gems worth Rs 200
on the first Autopayment.

Nudging customers for recurring payment setup close to due dates

Sample App • Your summary co... • 5m

Alert: You have crossed your expense threshold

Your spends have crossed 80% threshold of ₹ 25000 budget for the current month. Check detailed analysis of your spends on Money Mate.

Explore Money Mate Now!

Personalized nudges for smart money management



### **Key Strengths** of the Bank



Diversified
Loan Book with Domain
Expertise in Livelihood
Loans



Robust Liability Franchise



**Strong**Product Groups



Profitability
amongst the Highest
in Industry



Stable
Asset Quality
with Conservative
Provisioning



**Healthy**Capital Adequacy



Disproportionately
Large Distribution
Network



Executing Digital 2.0 Strategy



ESG

- Core to the Business
Philosophy



**Experienced**Board and
Management Team



### **ESG** highlights for Q2 of FY24

#### **Products Launched**

To provide impetus to the Corporate Sector in supporting India's Net Zero goals and to address the challenges arising due to climate change. The bank has put together a wide range of ESG linked financing solutions.

#### **Debt Solutions**



Green Bond/ Loan



Sustainability Bond/ Loan





Sustainability-linked Bond/ Loan

#### **Our Approach**

- Opportunity Identification
- Recommendations
- Framework Development
- Subscription to Debt
- Post Issuance Support

#### **Client Engagement**

#### **Steel Industry for Sustainable Finance**

Panel discussion on how the Indian Steel Industry is embedding sustainability into business and strategy, with Sustainability Heads from JSW and Tata Steel









**Sector Report: Green Steel** 

A report titled "Path to Sustainability – Green Steel" was released as part of the program "Championing Change" series by the Bank. The report highlighted the transition finance opportunities in the Indian Steel Sector.

Please find the link to the same here







### **Key Strengths** of the Bank



Diversified
Loan Book with Domain
Expertise in Livelihood
Loans



Robust Liability Franchise



**Strong**Product Groups



Profitability
amongst the Highest
in Industry



Stable
Asset Quality
with Conservative
Provisioning



**Heathy**Capital Adequacy



Disproportionately
Large Distribution
Network



Executing Digital 2.0 Strategy



ESG

- Core to the Business
Philosophy



Experienced
Board and
Management Team



## **Board of Directors** with Diverse Expertise

Name	Nature of Directorship	Special Knowledge /Expertise	Prior Experience
Mr. Sunil Mehta	Non-Executive, Independent, Part-time Chairman	Banking, Financial services, Insurance and Investment.	Was on the board of all AIG companies in India, Held various senior positions at Citibank, Independent Director on the Board of State Bank of India,, Non-Executive Chairman of YES Bank
Mr. Shanker Annaswamy	Non-Executive Independent Director	Information Technology, Human Resource, Risk Management and Business Management	Previously, MD of IBM India Private Limited, President and Chief Executive Officer for GE Medical Systems, South Asia, MD of Wipro-GE Medical Systems, served on the Boards of various councils and associations
Dr T T Ram Mohan	Non-Executive Independent Director	Banking, Finance, Economics and Risk Management.	Retd. Professor of Finance & Economics at IIM Ahmedabad, Previously, Divisional Manager, Tata Economic Consultancy Services, Head of Strategy, Standard Chartered Bank, India, Vice President Bear Stearns, Hong Kong, and Head of Research, Birla Marlin Securities
Mrs. Akila Krishnakumar	Non-Executive Independent Director	Information Technology, Payments & Settlement Systems, Human Resource & Business Management	Previously, President – Global Technology at SunGard – a Fortune 500 Company and a global leader in Financial Services Software. One of the Founder- Promoters of Mindtree Ltd. (since divested).
Mr. Rajiv Agarwal	Non-Executive Independent Director	Small Scale Industry	Promoter in several small-scale ventures, primarily manufacturing concerns with 38 years of experience in 'Small Scale Industries' segment,
Mr. Sanjay Asher*	Non-Executive Independent Director	Law and Accountancy	Presently, a Senior Partner with M/s Crawford Bayley & Co., one of India's oldest Law Firm. Specializes in the fields of M&A, cross-border M&A, joint ventures, private equity and capital markets
Mrs. Bhavna Doshi	Non-Executive Independent Director	Accountancy and Risk Management.	Previously, Partner at KPMG India, Served on various Committees of Institute of Chartered Accountants of India (ICAI)
Mr. Jayant Deshmukh	Non-Executive Independent Director	Agriculture and Rural Economy and Cooperation.	Previously, Director of Agriculture, Maharashtra State, Held many important positions in the Department of Agri, Maharashtra
Mr. Pradeep Udhas	Non-Executive Independent Director	Finance, Information Technology and Business Management.	Currently senior advisor to KPMG India Chairman and CEO. Previously, Senior Partner at KPMG India, which he co-founded 27 years ago. Held various senior positions including Global roles in KPMG
Mr. Sumant Kathpalia	Managing Director & CEO	Banking and Accountancy, Risk Management and Business Management	Career banker with years of rich experience in large multi-national banks such as Citibank, Bank of America and ABN AMRO.

<sup>\*</sup>Mr. Sanjay Asher ceased to be the Non-Executive Independent Director of the Bank, with effect from the close of business hours on October 9, 2023, upon completion of his tenure

# Experienced and Well-knit Management Team

Name	Designation	Exp (Yrs)	Prior Experience
Mr. Sumant Kathpalia	Managing Director & CEO	35+	Career banker with years of rich experience in large multi-national banks such as Citibank, Bank of America and ABN AMRO
Mr. Arun Khurana	Deputy CEO	29+	Regional Head Corporate Solutions Asia-Pacific Markets of RBS Singapore
Mr. Sanjeev Anand	Head - Corporate, Commercial, Rural & Inclusive Banking	31+	Head – Commercial Banking, ABN AMRO Bank (India)
Mr. Zubin Mody	Chief Human Resources Officer	30+	Head – HR, ICICI Lombard General Insurance Company Limited
Mr. Ramesh Ganesan	Head - Technology and Corporate & Global Market Operation	35+	Executive Director, ABN AMRO Bank (India)
Mr. Bijayananda Pattanayak	Head - Gems & Jewellery	39+	Managing Director and Member, Global Management Team IDGJ of ABN AMRO
Mr. Gobind Jain	Chief Financial Officer	30+	Joint President Group Account & MIS, Kotak Mahindra Bank; held prior positions at ICICI Bank, Bank of America, Bank International Indonesia and RBI
Mr. Soumitra Sen	Head - Consumer Banking & Marketing	34+	Leadership positions at ABN AMRO Bank NV, RBS, Deutsche Bank AG & Nestle
Mr. Samir Dewan	Head - Affluent Banking & International Business	29+	COO - Private Banking, Asia at RBC, leadership positions with Bank of America, ANZ, and ABN AMRO.
Mr. Anil M. Rao	Head - Consumer Operations & Solution Delivery	28+	Various positions at ABN AMRO Bank, RBS and Bank of America
Mr. Siddharth Banerjee	Head - Global Markets and FIG	26+	Various position at HSBC, Deutsche Bank, HDFC Bank, ABN AMRO NV, and ANZ Bank
Mr. Vivek Bajpeyi	Chief Risk Officer	34+	Prior positions with RBL Bank, ANZ Grindlays, Deutsche Bank and Nomura India.
Mr. Shiv Kumar Bhasin	Chief Transformation Officer	27+	Prior positions with NSE - India, SBI, Barclays Corporate, Fidelity Investment and few more
Ms. Charu Sachdeva Mathur	Head- Digital Banking & Strategy (Existing Business)	18+	Financial services and telecom advisory at Boston Consultancy Group (BCG)
Mr. A. G. Sriram	Head – Consumer Finance	30+	Multiple roles across Credit, Operations and Sales including leading Construction and Commercial Vehicle Segment.
Mr. Indrajit Yadav	Head - Investor Relations and Strategy	16+	Has been with IndusInd Bank since 2013, prior to 2013 he was associated with Nomura India and with Cognizant.

# **Awards & Accolades**





### **Pitch BFSI Marketing Summit & Awards 2023**



Most Effective Holiday, Seasonal & Festival Marketing Campaign for #BankOnHappiness



Most Effective Launch/Relaunch Campaign for EazyDiner Credit Card



Most Effective 360degree Marketing Campaign for Savings Account Ho Toh Asia Campaign



Most Effective Use of OTT/Digital for Savings Account Ho To Aisa Campaign



### **Disclaimer**

This presentation has been prepared by IndusInd Bank Limited (the "Bank") solely for information purposes, without regard to any specific objectives, financial situations or informational needs of any particular person. All information contained has been prepared solely by the Bank. No information contained herein has been independently verified by anyone else. This presentation may not be copied, distributed, redistributed or disseminated, directly or indirectly, in any manner.

This presentation does not constitute an offer or invitation, directly or indirectly, to purchase or subscribe for any securities of the Bank by any person in any jurisdiction, including India and the United States. No part of it should form the basis of or be relied upon in connection with any investment decision or any contract or commitment to purchase or subscribe for any securities. Any person placing reliance on the information contained in this presentation or any other communication by the Bank does so at his or her own risk and the Bank shall not be liable for any loss or damage caused pursuant to any act or omission based on or in reliance upon the information contained herein.

No representation or warranty, express or implied, is made as to, and no reliance should be placed on, the fairness, accuracy, completeness or correctness of the information or opinions contained in this presentation. Such information and opinions are in all events not current after the date of this presentation. Further, past performance is not necessarily indicative of future results. This presentation is not a complete description of the Bank. This presentation may contain statements that constitute forward-looking statements. All forward looking statements are subject to risks, uncertainties and assumptions that could cause actual results to differ materially from those contemplated by the relevant forward-looking statement. Important factors that could cause actual results to differ materially include, among others, future changes or developments in the Bank's business, its competitive environment and political, economic, legal and social conditions. Given these risks, uncertainties and other factors, viewers of this presentation are cautioned not to place undue reliance on these forward-looking statements. The Bank disclaims any obligation to update these forward-looking statements to reflect future events or developments.

Except as otherwise noted, all of the information contained herein is indicative and is based on management information, current plans and estimates in the form as it has been disclosed in this presentation. Any opinion, estimate or projection herein constitutes a judgment as of the date of this presentation and there can be no assurance that future results or events will be consistent with any such opinion, estimate or projection. The Bank may alter, modify or otherwise change in any manner the content of this presentation, without obligation to notify any person of such change or changes. The accuracy of this presentation is not guaranteed, it may be incomplete or condensed and it may not contain all material information concerning the Bank.

This presentation is not intended to be an offer document or a prospectus under the Companies Act, 2013 and Rules made thereafter, as amended, the Securities and Exchange Board of India (Issue of Capital and Disclosure Requirements) Regulations, 2009, as amended or any other applicable law.

Figures for the previous period / year have been regrouped wherever necessary to conform to the current period's / year's presentation. Total in some columns / rows may not agree due to rounding off.

Note: All financial numbers in the presentation are from Audited Financials or Limited Reviewed financials or based on Management estimates.

